# london concealed triple outlet shower valve




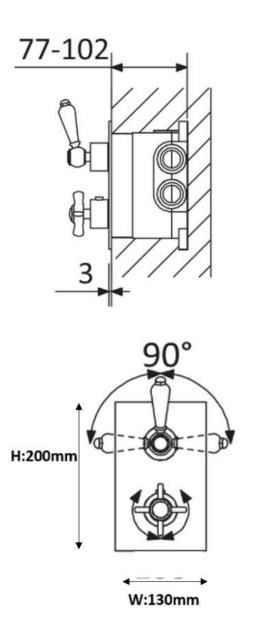
## including easybox installation

The London collection draws inspiration from the Edwardian era, blending the grandeur of Victorian design with the simplicity of Art Deco. The ceramic indices and levers feature a subtle cream crackle glaze, hand-finished in Staffordshire—a region known for skilled ceramics craftsmen. Combining traditional materials like brass and ceramic with modern innovations, the collection features the EasyBox system for hassle-free installation. Crafted in lead free brass, it reflects a commitment to efficiency, design, and sustainable production.

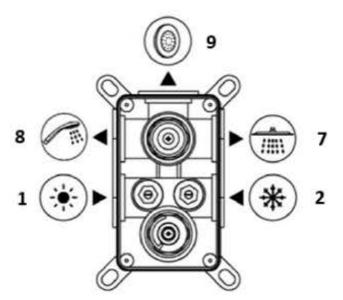
Material solid brass chrome, nickel Finish

1 bar Min. pressure





## including easybox installation



## technical data

- 1. hot feed 3/4"
- 2. cold feed 3/4"
- 3. easy box
- 4. plaster guard & spirit level
- 5. thermostatic cartridge
- 6. diverter cartridge
- 7. outlet 1
- 8. outlet 2
- 9. outlet 3

